

GOVERNMENT OF KARNATAKA

DEPARTMENT OF HEALTH & FAMILY WELFARE

COVID-19

MEDIA BULLETIN

DATE: 27-03-2023

The first case of Corona Virus infection, which has caused a pandemic resulting in catastrophic health implications and human miseries throughout the globe, was detected in state on 08.03.2020. It was a case of international traveler returning to Bengaluru Urban.

A robust surveillance system with elaborate contingency plan is in place for limiting the spread of the disease.

In the fight against COVID-19 pandemic an effective intervention in the form of COVID vaccination has been implemented in Karnataka since January 16th 2021 as per Government of India operational guidelines.

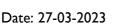
The state is addressing the ongoing challenge of COVID 19 through the 5 pillars of Management i.e., "Test- Track- Treat- Vaccinate and Adherence to COVID Appropriate Behaviour".

1	Today's Discharges	97
2	Total Discharges	4035332
3	Today's Tests Conducted	2357
4	Total Tests Conducted	70245096
5	New Cases Reported Today (26.03.2023, 00:00 to 23:59)	117
6	Total Active Cases	812
7	Today's Deaths Reported	0
8	Total Covid Deaths	40279
9	Total Positive Cases	4076465
10	Positivity Rate for the day (26.03.2023, 00:00 to 23:59)	4.07%
11	Weekly Total Positivity Rate [#]	3.44%
12	Case Fatality Rate (CFR) for the day (26.03.2023, 00:00 to 23:59)	0.00
13	Weekly Case Fatality Rate [#]	0.37%

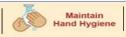
From 21-03-2023 to 27-03-2023

		CUMULATIVE						
SI. No	Intl Airport	No of Intl flights	No of passengers	Passenger tested	Result Recived	Positive Reports	Positive (Mar -2023)	Positive since 2020
1	Bengaluru	33	6303	134	112	0	18	3639
2	Managaluru	5	666	15	0	0	0	678

	Particulars	Cumulative
Α	Total Passengers screened at Air ports	2627630
В	Total Passengers tested at Airports	78817









COVID-19 Vaccination coverage report as on 27.03.2023 (3:30 PM) Source: CoWIN Portal district wise report									
	Day 800 (till 3:30 PM)	Cumulative (16.01.2021 to 27.03.2023)							
Achievement of HCW 1st dose	0	766654							
Achievement of HCW 2nd dose	0	767122							
Achievement of HCW Precaution Dose	1	545218							
Achievement of FLW 1st dose	0	946409							
Achievement of FLW 2nd dose	0	949622							
Achievement of FLW Precaution Dose	0	610707							
Achievement of 12-14 years 1st dose	0	2325179							
Achievement of 12-14 years 2nd dose	1	2150709							
Achievement of 15-17 years 1st dose	0	2816404							
Achievement of 15-17 years 2nd dose	1	2719829							
Achievement of 18-44 years 1st dose	6	29396634							
Achievement of 18-44 years 2nd dose	5	29576245							
Achievement of 44-59yrs 1st dose	0	11601242							
Achievement of 44-59yrs 2nd dose	0	11776621							
Achievement of above 60 years 1st dose	1	7321563							
Achievement of above 60 years 2nd dose	1	7450852							
Achievement of 18+ years Precaution Dose	48	6714271							
Achievement of 60+ years Precaution Dose	6	3711295							
Achievement of > 45 years 1st dose	1	18922805							
Achievement of > 45 years 2nd dose	1	19227473							
Total 1st dose administered	7	55174085							
Total 2nd dose administered	8	55391000							
Total Precaution Doses administered	55	11581491							
Total Achievement	70	122146576							
Severe AEFIs	0	2							
Serious AEFIs	0	23							

LABORATORY DATA

Test done details -26-03-2023

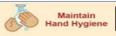
Date	Rapid Antigen Detection Test	RT PCR & Other methods	Total Test		
Today	1106	1251	2357		
Cumulative Total (For 2023 till today)	183108	331440	514548		
Cumulative Total (For 2022)	3165442	9977684	13143126		
Cumulative Total (For year 2021)	6954678	35436679	42391357		
Cumulative Total (for year 2020)	3726803	10469262	14196065		
Cumulative Total (Tilldate)	14030031	56215065	70245096		

	G	enome Se	quencing CO	OVID -19	Variants id	lentified	till date.			
SI.		March 20	21- Dec-2021	Jan-2022	?- Dec-2022	Jan	-Mar-2023	Grand Total		
No.	VoC/VoI	VOC % reported contribution		VOC reported	% contributio n	VOC reported	% contribution	VOC reported	% contribution	
1	Alpha	156	3.50%	-	-	-		156	0.79%	
2	Beta	8	0.20%	-	-	-		8	0.04%	
3	Delta & its Sublineages	4027	90.70%	599	4.02%			4626	23.56%	
4	Others (ETA/kappa/ pango)	184	4.10%	961	6.45%	104	28.30%	1249	6.34%	
5	Omicron of Which	66	1.50%	13319	89.50%	263	71.66%	13648	69.32%	
5a	BA 1.1.529	62	93.90.%	1809	13.58%	2	0.76%	1873	13.77%	
5b	BA1	4	6.10%	132	0.99%			136	1.00%	
5c	BA2	-		9904	74.53%	16	6.08%	9920	72.68%	
5d	BA3	-	-	19	0.14%			19	0.13%	
5e	BA4	-	-	102	0.76%	0		102	0.75%	
5F	BA5	-	-	1132	8.49%			1132	8.32%	
	(i) XBB			221	1.65%	245	93.15%	466	3.41%	
	Total	4441		14879		367		19687		

^{*}Data received from SSU.









Programmatic Updates

Mental Health Counselling Data (held on 26.03.2023)

No of patients counselled	Cumulative No of patients counselled
0	2808034

1	Karnataka has operationalised State Control Room & District Control Room for real time monitoring, address COWIN portal issues, AEFI queries and media scanning.
02	"Corona Watch" Mobile AP-P- can be downloaded from https://covid19.karnataka.gov. in In this app you can see
	the spots visited by Positive Patients up to 14 days Prior to testing Positive. Also, it shows the nearest First
	Respondent Hospitals and Helpline numbers.
03	During the COVID-19 lockdown period, for assisting public on fever, cold, cough & respiratory Problems
	a unique helpline Number 14410 called "Apthamitra" has been started by Government of Karnataka. 210 lines
	have been reserved for receiving calls of COVID-19.
04	To know the Result of the Covid test using SRF ID, please followthe link-
	https://www.covidwar.karnataka.gov.in/service1

Appeal to Public: Any individual who has been in personal contact with COVID-19 infected person must remain in Home Isolation irrespective of having any symptoms or not. Also, should self-notify if symptomatic to nearest Government Hospital or free call "Aptamitra" Helpline 14410. Follow COVID appropriate behavior such as maintain personal hygiene, wear mask covering both nose and mouth, use tissue paper/handkerchief while coughing or sneezing, frequently wash hands with soap and water or use hand sanitizer, maintain social distance and avoid attending mass social gatherings etc.,

Help us to Help you←------>Stay Home, Be Safe
Let us fight COVID-19 together

All the Guidelines and Advisories are available at State Health and Family Welfare Department Website:

https://karunadu.karnataka.gov.in/hfw/kannada/Pages/covid-19.aspx

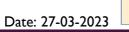
Govt. of Karnataka Official COVID-19 Information Website:

http://covid19.karnataka.gov.in

Date: 27-03-2023

COVID-19 Vaccination Program Information:

_	District wise COVID-19 vaccination coverage																				
_									27.03.2023, 3:30 PM (Source: District wise coverage in CoWIN F Achievement of 12-14 Achievement of 15-17 Achievement of 18-44 Achievement of 45+ years Achievement of 45+ year						Achievement	Achievement		Tabilita	L!		
	District	Achievem	ent Health C	are Worker	Achievem	ent Front Li	ine Worker	уч	ears	y€	ars	ye	ars	Achievement	of 45+ years	of 18+ years	of 60+ years		I otal Ac	hievement	
.No.		1st Dose	2nd Dose	Precaution Dose	1st Dose	2nd Dose	Precaution Dose	1st Dose	2nd Dose	1st Dose	2nd Dose	1st Dose	2nd Dose	1st Dose	2nd Dose	Precaution Dose	Precaution Dose	1st Dose	2nd Dose	Precaution Dose	Total Doses Administered
1	BBMP	210432	207280	99805	382052	373682	146764	297516	254679	361873	356127	5759065	5674003	2678550	2645476	847340	402713	9689488	9511247	1496622	20697357
2	Belagavi	44528	44845	38293	69155	69213	56500	188091	177662	232788	227724	2093251	2142164	1438683	1477869	408710	292400	4066496	4139477	795903	9001876
3	Mysore	40382	40875	27151	36042	36593	21804	109409	108266	135339	134858	1389159	1409772	1035511	1056071	509287	216949	2745842	2786435	775191	6307468
4	Bellary	22180	22599	20199	21523	21524	14633	126598	119998	157176	151503	1304893	1325520	749176	770578	404866	142773	2381546	2411722	582471	5375739
5	Tumkur	22971	23071	19934	20666	21978	14541	90168	81739	100682	97151	1077507	1079289	914909	928243	185985	113582	2226903	2231471	334042	4792416
6	Kalaburgi	23725	24007	14425	25978	26079	17282	120383	105082	151095	129137	1159555	1183568	658624	685824	154612	77833	2139360	2153697	264152	4557209
7	Vijayapura	16706	16991	12781	27566	27575	23902	100525	98473	118089	106921	1036558	1015798	640368	645098	253924	124411	1939812	1910856	415018	4265686
8	Dakshina Kannada	50266	48863	30221	14149	14562	12270	71765	67971	96011	95114	946338	955110	707647	712649	115692	89950	1886176	1894269	248133	4028578
9	Dharwad	22160	22259	19827	18317	18856	20101	74375	64792	84028	79647	902948	908848	567542	583076	186570	94079	1669370	1677478	320577	3667425
10	Hassan	17500	17788	14432	18297	18898	13927	51464	49004	60606	58282	734311	741692	610340	623356	239684	186420	1492518	1509020	454463	3456001
11	Bagalkot	18111	18325	14015	26216	26195	14267	81931	71988	93039	88739	841115	838744	538130	544685	148263	91863	1598542	1588676	268408	3455626
12	Mandya	15343	15590	14152	14442	15038	13655	54427	51484	60344	59909	691623	715261	633306	653055	254385	187866	1469485	1510337	470058	3449880
13	Raichur	14963	15297	13450	11493	11952	12244	86775	82066	82595	81068	874105	882356	465394	475558	206949	78311	1535325	1548297	310954	3394576
14	Bangalore Urban	35048	34254	21038	28908	30727	29192	56462	50752	62395	61672	950373	931878	388679	378100	231042	66281	1521865	1487383	347553	3356801
15	Chitradurga	13633	14283	14926	30005	29676	33502	60740	54835	75408	73273	701029	706883	541264	549511	166037	134435	1422079	1428461	348900	3199440
16	Shimoga	23172	22800	14411	18198	18050	9741	58274	49861	72266	70070	736037	731617	555689	562897	166947	81250	1463636	1455295	272349	3191280
17	Bidar	13603	13864	11780	22583	22960	16999	73134	67095	87232	85291	739640	764312	487462	510320	117480	79173	1423654	1463842	225432	3112928
18	Davanagere	15959	15944	11748	15943	16331	8424	54102	53396	79832	79130	697429	705373	519648	532566	198551	103088	1382913	1402740	321811	3107464
19	Kolar	14830	15157	13878	17451	18127	19243	55059	51971	76044	72652	721707	750053	452199	470947	204214	130735	1337290	1378907	368070	3084267
20	Haveri	9738	9896	8819	9053	9505	8477	59515	59135	76739	73329	727793	730010	460341	471159	128549	77299	1343179	1353034	223144	2919357
21	Koppal	10231	10364	11131	12269	12634	12547	67181	66480	84049	82476	626507	621332	355389	366640	213341	90153	1155626	1159926	327172	2642724
22	Uttar Kannada	15452	15548	13495	11067	11394	9333	44645	44058	57304	56262	575223	578275	472861	482341	131428	95681	1176552	1187878	249937	2614367
23	Udupi	24295	24330	19030	7315	7576	6916	35901	35876	49362	48965	510660	506901	463478	463261	146958	149997	1091011	1086909	322901	2500821
24	Chikkaballapur	9716	9921	9147	10770	11066	8874	44788	43144	59063	58221	546842	546750	417652	425497	200090	95205	1088831	1094599	313316	2496746
25	Yadgir	6255	6430	6433	17768	17816	12801	63198	52338	63322	58143	529629	547831	290156	306072	184143	59924	970328	988630	263301	2222259
26	Bangalore Rural	11354	11622	10572	17601	18590	16418	39917	37791	41387	40119	513249	553636	297419	298342	165772	54409	920927	960100	247171	2128198
27	Ramanagara	9262	9593	9106	12908	13422	13476	34080	31281	40087	38895	450501	463213	357906	365748	140828	121132	904744	922152	284542	2111438
28	Chikamagalur	10132	10319	8757	7874	8249	4976	33889	33572	42414	42261	423084	435203	379090	383993	131137	76231	896483	913597	221101	2031181
29	Gadag	10371	10528	9201	8980	9233	7034	41930	38755	59185	57720	487443	480970	313461	317798	89456	62202	921370	915004	167893	2004267
30	Chamarajanagar	7992	8112	7255	7017	7222	6481	30428	28833	32327	31756	427974	419891	351596	357697	114833	93019	857334	853511	221588	1932433
31	Kodagu	6344	6367	5806	4803	4899	4383	18509	18332	24323	23414	221086	229992	180335	183046	67198	41931	455400	466050	119318	1040768
	Total	766654	767122	545218	946409	949622	610707		2150709	2816404	2719829	29396634	29576245	18922805	19227473	6714271	3711295	55174085	55391000	11581491	122146576



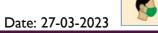








	Districtwise Abstract of COVID-19											
SI. No	District Name	Today's Positives	Total Positives	Today's Discharges	Total Discharges	Total Active Cases	Today's Reported Covid Deaths	Total Covid Deaths	Death due to Non-Covid reasons			
1	Bagalakote	5	41216	0	40841	6	0	369	0			
2	Ballari	6	117493	10	115670	33	0	1788	2			
3	Belagavi	2	101840	1	100825	7	0	1006	2			
4	Bengaluru Rural	4	80432	1	79500	19	0	913	0			
5	Bengaluru urban	72	1879701	15	1862266	440	0	16994	1			
6	Bidar	1	30079	0	29647	8	0	420	4			
7	Chamarajanagara	0	44381	0	43842	0	0	528	11			
8	Chikkaballapura	0	56214	0	55743	8	0	462	1			
9	Chikkamagaluru	14	58117	0	57682	28	0	407	0			
10	Chitradurga	4	46645	4	46399	4	0	242	0			
11	Dakshina Kannada	1	137226	2	135357	7	0	1852	10			
12	Davanagere	0	58207	3	57569	10	0	628	0			
13	Dharwada	0	86424	0	85000	7	0	1410	7			
14	Gadag	0	30702	2	30362	1	0	339	0			
15	Hassana	2	145886	1	144559	16	0	1309	2			
16	Haveri	1	27250	0	26572	3	0	675	0			
17	Kalaburagi	1	77741	0	76831	18	0	892	0			
18	Kodagu	1	50912	0	50551	6	0	354	1			
19	Kolara	0	64302	0	63630	5	0	667	0			
20	Koppala	0	41595	1	41049	1	0	545	0			
21	Mandya	1	102479	1	101765	2	0	712	0			
22	Mysuru	1	234147	2	231538	34	0	2575	0			
23	Raichuru	0	46347	2	45973	5	0	369	0			
24	Ramanagara	0	31335	0	30986	0	0	349	0			
25	Shivamogga	0	85036	43	83755	134	0	1146	1			
26	Tumakuru	0	160881	0	159658	0	0	1223	0			
27	Udupi	1	96467	2	95914	3	0	550	0			
28	Uttara Kannada	0	72102	4	71279	4	0	819	0			
29	Vijayapura	0	41244	2	40719	3	0	522	0			
30	Yadagiri	0	30028	1	29817	0	0	211	0			
31	Others*	0	36	0	33	0	0	3	0			



Total











Annexure – I

			Today's Discharges
Sl.No	District Name	Total	Patient Number*
1	Bagalakote	0	0
2	Ballari	10	4131865 4131886 4132141 4132142 4132143 4132144 4132147 4132148 4132149 4132153
3	Belagavi	1	4131805
4	Bengaluru Rural	1	4131891
5	Bengaluru Urban	15	4131911 4131920 4131924 4131999 4131971 4132031 4132034 4131950 4132091 4132102 4132113 4132169 4132067 4132299 4133004
6	Bidar	0	0
7	Chamarajanagara	0	0
8	Chikkaballapura	0	0
9	Chikkamagaluru	0	0
10	Chitradurga	4	4132115 4132135 4132145 4132232
11	DakshinaKannada	2	4132150 4132151
12	Davanagere	3	4132071 4132086 4132083
13	Dharwada	0	0
14	Gadag	2	4131974 4132213
15	Hassana	1	4132098
16	Haveri	0	0
17	Kalaburagi	0	0
18	Kodagu	0	0
19	Kolara	0	0
20	Koppala	1	4132358
21	Mandya	1	4132162
22	Mysuru	2	4132000 4132107
23	Raichuru	2	4132205 4132209
24	Ramanagara	0	0
25	Shivamogga	43	4132085 4132089 4132097 4132114 4132117 4132118 4132122 4132126 4132127 4132129 4132131 4132136 4132215 4132216 4132217 4132218 4132219 4132221 4132222 4132223 4132226 4132229 4132238 4132241 4132242 4132243 4132245 4132247 4132248 4132251 4132252 4132257 4132258 4132267 4132268 4132269 4132271 4132274 4132277 4132279 4132280 4132262 4132265
26	Tumakuru	0	0
27	Udupi	2	4132246 4132355
28	Uttara Kannada	4	4132233 4132235 4132214 4132479
29	Vijayapura	2	4132120 4132137
30	Yadagiri	1	4131943
	Total	97	

^{*} Patient numbers are State P Code

Annexure – 2

Date: 27-03-2023

No COVID-19 Death reported today.



